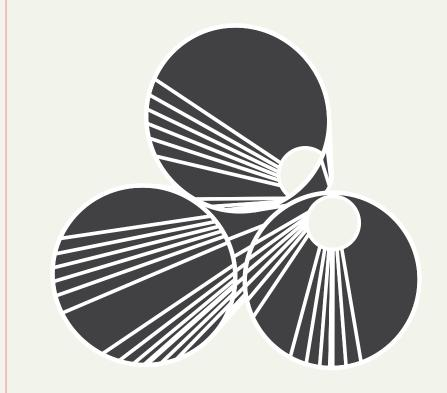
# NEW HOUSING PIPELINE



Published December 2021





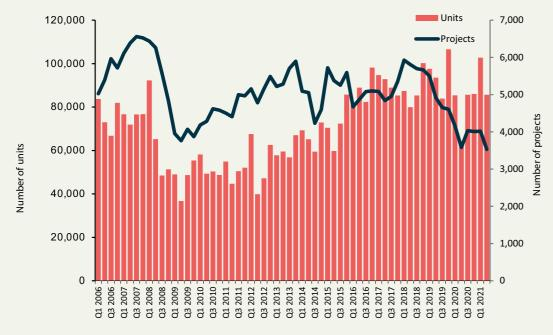
Housing Pipeline report - Q2 2021 Report December 2021

## **NEW HOUSING PIPELINE**

The number of units approved slipped back during the second quarter, dropping by 17% against the previous three months but was 35% up on the second quarter of 2020 when planning processes were disrupted during the first lockdown. The fall, which follows a strong level of approvals during the first quarter, was due to a softening in private sector approvals and a sharp fall in social sector approvals.

Glenigan recorded the approval of 85,674 residential units1 during the second quarter of 2021. At 78,187 units, housing schemes of ten or more units accounted for 91% of approved units; the remainder being on smaller new build projects including self-build schemes, homes included within non-residential projects, and the conversion of non-residential properties.

Chart 1: Residential planning approvals (Great Britain)



N.B. Includes residential projects of all sizes, residential units on non-residential schemes and conversions. Source: Glenigan

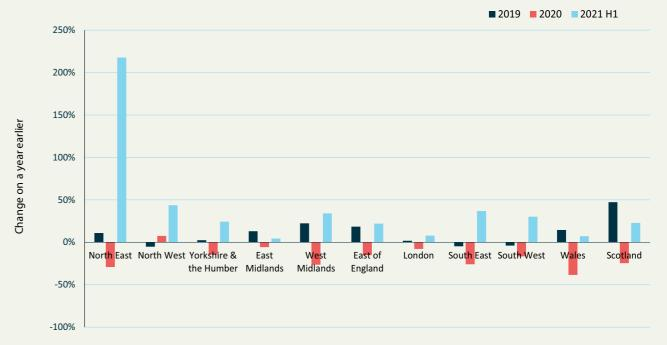
At 2,204, the number of private sector housing projects (schemes of 3 or more units) securing approval during the second quarter dropped by 13% against the preceding three months but was unchanged on a year earlier.

Whilst at 73,630 the number of units granted planning permission on private sector projects declined by 10% during the second quarter, this was 37% up on a year earlier.

At 155, the number of social housing projects (of three or more units) dropped by 40% against a strong first quarter performance and was also 10% lower than a year ago. At 10,656, the number of units was 45% down on the strong first quarter, but 27% up on a year earlier.

Housing Pipeline report - Q2 2021 Report December 2021

Chart 2: Residential planning approvals by region (No. of units)



N.B. Includes residential projects of all sizes, residential units on non-residential schemes and conversions. Source:

Most parts of the UK saw a softening in approvals during the second quarter against the preceding three months, but East Midlands was the only region to also see a decline (of 7%) against a year ago. The East and West Midlands, South West and North West endured the sharpest declines in approvals against the preceding quarter, falling by 29%, 30%, 32% and 24% respectively.

Table 1: Number of residential units approved

|         | North of<br>England | Midlands | Southern<br>England | England<br>- All | Wales  | Scotland | Great<br>Britain |
|---------|---------------------|----------|---------------------|------------------|--------|----------|------------------|
| 2016    | 91,211              | 47,645   | 175,123             | 313,979          | 10,672 | 26,067   | 350,718          |
| 2017    | 86,222              | 60,668   | 176,856             | 323,746          | 9,648  | 28,455   | 361,849          |
| 2018    | 75,143              | 59,510   | 179,413             | 314,066          | 10,386 | 28,482   | 352,934          |
| 2019    | 75,064              | 70,100   | 182,707             | 327,871          | 11,887 | 41,931   | 381,689          |
| 2020    | 70,284              | 58,500   | 152,881             | 281,665          | 7,323  | 31,646   | 320,634          |
| 2021 H1 | 41,632              | 31,998   | 91,132              | 164,762          | 4,997  | 18,677   | 188,436          |
|         |                     |          | Change on a         | year earlier     |        |          |                  |
| 2016    | 36%                 | -2%      | 21%                 | 20%              | 29%    | 35%      | 22%              |
| 2017    | -5%                 | 27%      | 1%                  | 3%               | -10%   | 9%       | 3%               |
| 2018    | -13%                | -2%      | 1%                  | -3%              | 8%     | 0%       | -2%              |
| 2019    | 0%                  | 18%      | 2%                  | 4%               | 14%    | 47%      | 8%               |
| 2020    | -6%                 | -17%     | -16%                | -14%             | -38%   | -25%     | -16%             |
| 2021 H1 | 54%                 | 18%      | 22%                 | 28%              | 7%     | 23%      | 27%              |

N.B. Residential projects of all sizes and residential units on non-residential projects and conversions.

Approvals in the East of England, London and the South East declined by 21%, 16% and 15%. The North East and Scotland were the two areas to see a rise in approvals against the preceding three months, with increases of 5% and 13% respectively.

<sup>1.</sup> The range of projects covered by this report has been extended and now includes new build housing projects of all sizes, including schemes of less than 10 units, the conversion of non-residential buildings and residential units on mixed use developments.

# **HOUSING APPROVALS**

The tables provide a regional breakdown of new building planning approvals since 2011

Table 2: Number of housing units securing detailed planning approval by region & country

IMPORTANT NOTE:

As a result of changes made by Glenigan to how they collect data on the number of permissions granted, there are some significant changes to the number of permissions reported in the Housing Pipeline reports from Q4 2020 onwards for quarters prior to that date, and to information in previous Housing Pipeline reports.

The procedural changes mean that the data collection is now more extensive and accurate than it was previously and so the numbers reported in the reports from Q4 2020, are a better reflection of the actual number of permissions being granted. The revised methodology has been agreed with the Department of Housing, Communities and Local Government, who Glenigan also provide planning permission data for and so this data set will match the official Government numbers. In its <u>Taking stock: The geography of housing need, permissions and completions report published in May 2021, Uichfields considered in detail why planning permission data reported prior to Q4 2020 was not wholly accurate (and included, for example re-submitted applications) and so not a fair reflection of the number of actual plots only a permission.</u>

|                    |                | North of Eng     | land                      | M              | idlands        |                 | Southern England |                  |                |                  |                |                |                   |                    |
|--------------------|----------------|------------------|---------------------------|----------------|----------------|-----------------|------------------|------------------|----------------|------------------|----------------|----------------|-------------------|--------------------|
|                    | North East     | North West       | Yorkshire & the<br>Humber | East Midlands  | West Midlands  | East of England | London           | South East       | South West     | England          | Wales          | Scotland       | Great Britain     | *MAT England       |
| Q1 2012            | 2,381          | 4,881            | 5,227                     | 3,223          | 4,674          | 3,937           | 24,652           | 6,888            | 5,696          | 61,559           | 1,769          | 4,241          | 67,569            | 190,763            |
| Q2 2012            | 1,780          | 4,081            | 2,977                     | 2,968          | 2,967          | 3,361           | 4,660            | 7,212            | 5,036          | 35,042           | 1,747          | 3,055          | 39,844            | 187,176            |
| Q3 2012            | 2,703          | 7,080            | 3,270                     | 1,883          | 2,805          | 3,559           | 8,667            | 7,849            | 5,534          | 43,350           | 1,225          | 2,606          | 47,181            | 186,244            |
| Q4 2012            | 2,338          | 7,092            | 5,137                     | 3,212          | 4,637          | 5,221           | 11,676           | 10,511           | 5,525          | 55,349           | 1,716          | 5,447          | 62,512            | 195,300            |
| Q1 2013            | 3,037          | 5,884            | 5,377                     | 5,155          | 4,672          | 5,398           | 10,818           | 5,197            | 5,916          | 51,454           | 2,540          | 3,791          | 57,785            | 185,195            |
| Q2 2013            | 2,198          | 6,781            | 5,389                     | 6,304          | 4,693          | 4,436           | 8,921            | 8,275            | 6,692          | 53,689           | 1,698          | 4,115          | 59,502            | 203,842            |
| Q3 2013            | 2,297          | 6,721            | 3,414                     | 3,942          | 5,413          | 6,230           | 10,479           | 7,574            | 5,229          | 51,299           | 1,722          | 3,808          | 56,829            | 211,791            |
| Q4 2013            | 2,437          | 6,361            | 3,604                     | 6,452          | 4,486          | 6,484           | 14,919           | 9,122            | 7,181          | 61,046           | 1,861          | 4,138          | 67,045            | 217,488            |
| Q1 2014            | 3,107          | 7,899            | 3,903                     | 6,305          | 4,674          | 4,703           | 10,941           | 13,445           | 6,119          | 61,096           | 3,000          | 5,212          | 69,308            | 227,130            |
| Q2 2014            | 1,080          | 6,329            | 4,340                     | 4,266          | 4,173          | 5,003           | 15,633           | 10,423           | 7,432          | 58,679           | 2,053          | 4,429          | 65,161            | 232,120            |
| Q3 2014            | 2,124          | 7,215            | 4,382                     | 4,761          | 6,435          | 4,597           | 9,937            | 9,083            | 4,649          | 53,183           | 2,517          | 3,746          | 59,446            | 234,004            |
| Q4 2014            | 3,851          | 9,479            | 4,532                     | 5,582          | 5,924          | 5,249           | 15,530           | 9,976            | 6,229          | 66,352           | 2,120          | 4,425          | 72,897            | 239,310            |
| Q1 2015            | 1,943          | 7,593            | 6,390                     | 4,537          | 4,522          | 7,257           | 15,966           | 8,273            | 7,191          | 63,672           | 1,722          | 5,041          | 70,435            | 241,886            |
| 02 2015            | 2,944          | 6,353            | 5,630                     | 4,404          | 5,787          | 5,596           | 8,406            | 8,744            | 5,996          | 53,860           | 2,590          | 3,363          | 59,813            | 237,067            |
| 03 2015            | 2,511          | 10,459           | 4,556                     | 4,598          | 6,372          | 9,519           | 13,001           | 8,213            | 6,654          | 65,883           | 1,448          | 5,065          | 72,396            | 249,767            |
| Q4 2015            | 2,751          | 10,651           | 5,061                     | 8,808          | 9,764          | 6,198           | 15,948           | 12,796           | 5,386          | 77,363           | 2,510          | 5,831          | 85,704            | 260,778            |
| 01 2016            | 2,582          | 13,087           | 4,411                     | 6,852          | 6,478          | 7,296           | 12,199           | 12,193           | 7,300          | 72,398           | 2,432          | 6,347          | 81,177            | 269,504            |
| 02 2016            | 5,152          | 12,382           | 5,461                     | 4,343          | 8,336          | 9,582           | 12,568           | 13,084           | 9,152          | 80,060           | 2,408          | 6,490          | 88,958            | 295,704            |
| Q3 2016            | 1,922          | 13,842           | 6,576                     | 5,234          | 4,857          | 8,352           | 14,957           | 9,774            | 9,385          | 74,899           | 1,794          | 5,684          | 82,377            | 304,720            |
| Q4 2016            | 4,792          | 12,603           | 8,401                     | 5,432          | 6,113          | 11,180          | 14,315           | 15,910           | 7,876          | 86,622           | 4,038          | 7,546          | 98,206            | 313,979            |
| Q1 2017            | 2,921          | 12,896           | 6,004                     | 10,026         | 8,385          | 9,701           | 15,964           | 13,279           | 7,282          | 86,458           | 2,301          | 5,944          | 94,703            | 328,039            |
| Q2 2017            | 4,468          | 11,764           | 5,605                     | 7,489          | 9,126          | 8,286           | 15,413           | 11,143           | 8,010          | 81,304           | 2,349          | 9,204          | 92,857            | 329,283            |
| Q3 2017            | 4,192          | 10,435           | 6,457                     | 7,343          | 5,307          | 10,428          | 12,181           | 14,901           | 8,125          | 79,369           | 2,474          | 7,105          | 88,948            | 333,753            |
| Q4 2017            | 2,384          | 10,234           | 8,862                     | 6,615          | 6,377          | 8,508           | 9,984            | 15,347           | 8,304          | 76,615           | 2,524          | 6,202          | 85,341            | 323,746            |
| Q1 2018            | 3,101          | 9,857            | 6,341                     | 6,827          | 7,323          | 7,449           | 13,216           | 14,930           | 7,436          | 76,480           | 2,486          | 8,455          | 87,421            | 313,768            |
| Q2 2018            | 2,270          | 8,273            | 6,527                     | 7,236          | 6,123          | 6,778           | 12,128           | 12,497           | 8,729          | 70,561           | 2,435          | 6,927          | 79,923            | 303,025            |
| 03 2018            | 2,445          | 9,828            | 6,926                     | 6,693          | 7,747          | 10,113          | 13,198           | 12,092           | 7,473          | 76,515           | 2,434          | 6,375          | 85,324            | 300,171            |
| Q4 2018<br>Q1 2019 | 3,157<br>1,892 | 9,757<br>9,240   | 6,661<br>6,705            | 8,591<br>7,578 | 8,970<br>9,492 | 9,975<br>12,460 | 16,578<br>17,951 | 17,595<br>15,043 | 9,226<br>7,654 | 90,510<br>88,015 | 3,031<br>2,953 | 6,725<br>6,658 | 100,266<br>97,626 | 314,066<br>325,601 |
| Q2 2019            | 3,799          | 8,370            | 7,346                     | 10,944         | 8,119          | 8,219           | 11,409           | 11,966           | 8,942          | 79,114           | 2,482          | 11,955         | 93,551            | 334,154            |
| Q3 2019            | 1,706          | 7,319            | 5,335                     | 7,682          | 6,399          | 9,389           | 11,901           | 12,439           | 7,978          | 70,148           | 4,143          | 9,644          | 83,935            | 327,787            |
| Q4 2019            | 4,783          | 10,849           | 7,720                     | 6,975          | 12,911         | 10,572          | 14,831           | 14,961           | 6,992          | 90,594           | 2,309          | 13,674         | 106,577           | 327,871            |
| Q1 2020            | 1,326          | 8,946            | 6,346                     | 7,760          | 6,500          | 9,151           | 16,525           | 9,309            | 9,225          | 75,088           | 3,319          | 7,027          | 85,434            | 314,944            |
| 02 2020            | 1,440          | 5,380            | 3,510                     | 6,808          | 6,016          | 6,497           | 11,991           | 7,915            | 4,392          | 53,949           | 1,346          | 8,169          | 63,464            | 289,779            |
| Q3 2020<br>Q4 2020 | 3,411<br>2,454 | 13,515<br>10,625 | 7,042<br>6,289            | 9,621<br>7,121 | 6,420<br>8,254 | 9,587<br>9,220  | 9,822<br>13,418  | 11,487<br>11,649 | 5,677<br>7,016 | 76,582<br>76,046 | 1,488<br>1,170 | 7,609<br>8,841 | 85,679<br>86,057  | 296,213<br>281,665 |
| Q1 2021            | 4,286          | 11,709           | 6,585                     | 8,880          | 9,853          | 10,651          | 16,691           | 12,741           | 10,548         | 91,944           | 2,346          | 8,472          | 102,762           | 298,521            |
| 02 2021            | 4,502          | 8,880            | 5,670                     | 6,335          | 6,930          | 8,447           | 14,054           | 10,826           | 7,174          | 72,818           | 2,651          | 10,205         | 85,674            | 317,390            |
|                    | -,             | -,               | -,                        | -1             | -,             | *1 * **         | .,               | ,                | - /            | ,                | -,             | /              | ,                 | ,                  |

<sup>\*</sup>Moving Annual Total for England

Table 3: Number of housing projects securing detailed planning approval by region & country

|                  |                | North of Eng             | land                      | Midlands                 |                          |                          | Southern England         |                          |                          |                                  |                          |                          |                                  |                  |
|------------------|----------------|--------------------------|---------------------------|--------------------------|--------------------------|--------------------------|--------------------------|--------------------------|--------------------------|----------------------------------|--------------------------|--------------------------|----------------------------------|------------------|
| N                | North East     | North West               | Yorkshire & the<br>Humber | East Midlands            | West Midlands            | East of England          | London                   | South East               | South West               | England                          | Wales                    | Scotland                 | Great Britain                    | *MAT England     |
| 1 2012           | 101            | 410                      | 358                       | 341                      | 349                      | 563                      | 846                      | 927                      | 655                      | 4,550                            | 236                      | 371                      | 5,157                            | 17,155           |
| 2 2012           | 172            | 378                      | 337                       | 338                      | 341                      | 622                      | 478                      | 959                      | 607                      | 4,232                            | 195                      | 356                      | 4,783                            | 17,543           |
| 3 2012           | 134            | 418                      | 382                       | 337                      | 387                      | 676                      | 590                      | 974                      | 678                      | 4,576                            | 232                      | 349                      | 5,157                            | 17,758           |
| 4 2012           | 116            | 434                      | 363                       | 371                      | 429                      | 669                      | 683                      | 1,059                    | 750                      | 4,874                            | 242                      | 375                      | 5,491                            | 18,232           |
| 1 2013           | 155            | 462                      | 361                       | 366                      | 420                      | 644                      | 625                      | 957                      | 646                      | 4,636                            | 230                      | 353                      | 5,219                            | 18,318           |
| 2 2013           | 130            | 489                      | 364                       | 390                      | 431                      | 719                      | 642                      | 967                      | 617                      | 4,749                            | 218                      | 318                      | 5,285                            | 18,835           |
| 3 2013           | 123            | 501                      | 364                       | 422                      | 428                      | 743                      | 706                      | 1,097                    | 689                      | 5,073                            | 256                      | 373                      | 5,702                            | 19,332           |
| 4 2013           | 152            | 486                      | 418                       | 443                      | 451                      | 785                      | 692                      | 1,090                    | 751                      | 5,268                            | 278                      | 352                      | 5,898                            | 19,726           |
| 1 2014           | 132            | 424                      | 368                       | 376                      | 390                      | 627                      | 640                      | 910                      | 656                      | 4,523                            | 218                      | 353                      | 5,094                            | 19,613           |
| 2 2014           | 101            | 447                      | 363                       | 374                      | 350                      | 661                      | 585                      | 928                      | 681                      | 4,490                            | 228                      | 336                      | 5,054                            | 19,354           |
| 3 2014           | 94             | 362                      | 299                       | 317                      | 358                      | 584                      | 479                      | 790                      | 463                      | 3,746                            | 180                      | 305                      | 4,231                            | 18,027           |
| 4 2014           | 116            | 395                      | 308                       | 358                      | 371                      | 605                      | 529                      | 830                      | 548                      | 4,060                            | 196                      | 341                      | 4,597                            | 16,819           |
| 1 2015           | 145            | 422                      | 431                       | 403                      | 421                      | 783                      | 693                      | 1,051                    | 798                      | 5,147                            | 234                      | 340                      | 5,721                            | 17,443           |
|                  | 128            | 444                      | 355                       | 386                      | 396                      | 713                      | 653                      | 1,032                    | 705                      | 4,812                            | 220                      | 344                      | 5,376                            | 17,765           |
|                  | 117            | 451                      | 350                       | 407                      | 379                      | 697                      | 638                      | 975                      | 664                      | 4,678                            | 224                      | 351                      | 5,253                            | 18,697           |
|                  | 128            | 502                      | 365                       | 430                      | 495                      | 695                      | 688                      | 1,019                    | 655                      | 4,977                            | 251                      | 365                      | 5,593                            | 19,614           |
|                  | 112            | 383                      | 304                       | 375                      | 371                      | 611                      | 551                      | 929                      | 512                      | 4,148                            | 199                      | 325                      | 4,672                            | 18,615           |
|                  | 107            | 400                      | 325                       | 394                      | 430                      | 676                      | 553                      | 907                      | 591                      | 4,383                            | 197                      | 294                      | 4,874                            | 18,186           |
|                  | 127            | 442                      | 312                       | 385                      | 376                      | 741                      | 621                      | 934                      | 632                      | 4,570                            | 199                      | 312                      | 5,081                            | 18,078           |
|                  | 112            | 410                      | 364                       | 349                      | 402                      | 688                      | 683                      | 966                      | 580                      | 4,554                            | 213                      | 332                      | 5,099                            | 17,655           |
|                  | 118            | 442                      | 336                       | 410                      | 401                      | 687                      | 634                      | 959                      | 588                      | 4,575                            | 182                      | 327                      | 5,084                            | 18,082           |
|                  | 123            | 362                      | 344                       | 383                      | 358                      | 676                      | 630                      | 913                      | 564                      | 4,353                            | 169                      | 320                      | 4,842                            | 18,052           |
|                  | 140            | 433                      | 312                       | 351                      | 327                      | 718                      | 565                      | 1,044                    | 576                      | 4,466                            | 157                      | 331                      | 4,954                            | 17,948           |
| -                | 113            | 403                      | 392                       | 423                      | 438                      | 805                      | 576                      | 1,047                    | 659                      | 4,856                            | 203                      | 295                      | 5,354                            | 18,250           |
|                  | 131            | 490                      | 455                       | 505                      | 469                      | 902                      | 592                      | 1,054                    | 762                      | 5,360                            | 249                      | 317                      | 5,926                            | 19,035           |
|                  | 140            | 432                      | 428                       | 543                      | 458                      | 871                      | 617                      | 1,014                    | 779                      | 5,282                            | 200                      | 327                      | 5,809                            | 19,964           |
|                  | 106            | 458                      | 404                       | 533                      | 430                      | 792                      | 622                      | 1,007                    | 791                      | 5,143                            | 232                      | 324                      | 5,699                            | 20,641           |
|                  | 116            | 461                      | 417                       | 511                      | 463                      | 764                      | 539                      | 1,011                    | 814                      | 5,096                            | 248                      | 323                      | 5,667                            | 20,881           |
|                  | 94             | 438                      | 401                       | 513                      | 457                      | 761                      | 601                      | 976                      | 686                      | 4,927                            | 263                      | 312                      | 5,502                            | 20,448           |
|                  | 88<br>91       | 366<br>352               | 400<br>330                | 466<br>435               | 388<br>352               | 740<br>637               | 461<br>584               | 822<br>838               | 657<br>543               | 4,388<br>4,162                   | 195<br>191               | 332<br>302               | 4,915<br>4,655                   | 19,554<br>18,573 |
|                  | 122            | 355                      | 311                       | 377                      | 340                      | 663                      | 549                      | 901                      | 482                      | 4,102                            | 177                      | 328                      | 4,605                            | 17,577           |
| 1 2020           | 93             | 358                      | 287                       | 355                      | 301                      | 566                      | 485                      | 738                      | 511                      | 3,694                            | 191                      | 275                      | 4,160                            | 16,344           |
|                  | 59             | 245                      | 228                       | 277                      | 287                      | 523                      | 468                      | 690                      | 436                      | 3,213                            | 114                      | 256                      | 3,583                            | 15,169           |
|                  | 94             | 363                      | 264                       | 305                      | 308                      | 567                      | 462                      | 787                      | 468                      | 3,618                            | 131                      | 282                      | 4,031                            | 14,625           |
|                  |                |                          |                           |                          |                          |                          |                          |                          |                          |                                  |                          |                          |                                  | 14,085<br>13,936 |
|                  |                |                          |                           |                          |                          |                          |                          |                          |                          |                                  |                          |                          | •                                | 13,793           |
| 4 2020<br>1 2021 | 92<br>94<br>88 | 363<br>337<br>320<br>269 | 264<br>296<br>267<br>285  | 305<br>322<br>331<br>272 | 308<br>310<br>308<br>257 | 567<br>557<br>566<br>489 | 462<br>449<br>472<br>344 | 787<br>703<br>722<br>646 | 468<br>494<br>465<br>420 | 3,618<br>3,560<br>3,545<br>3,070 | 131<br>148<br>152<br>128 | 282<br>303<br>322<br>331 | 4,031<br>4,011<br>4,019<br>3,529 |                  |

\*Moving Annual Total for England

Table 4: England – No. of housing UNITS by project size

|         | 10 or more | 3-9 units | 1 & 2 Units | Misc* | Total  |
|---------|------------|-----------|-------------|-------|--------|
| Q1 2012 | 51,923     | 6,439     | 2,869       | 328   | 61,559 |
| Q2 2012 | 26,623     | 5,080     | 3,136       | 203   | 35,042 |
| Q3 2012 | 34,307     | 5,721     | 3,244       | 78    | 43,350 |
| Q4 2012 | 45,432     | 6,274     | 3,371       | 272   | 55,349 |
| Q1 2013 | 42,170     | 6,426     | 2,758       | 100   | 51,454 |
| Q2 2013 | 44,416     | 6,230     | 2,918       | 125   | 53,689 |
| Q3 2013 | 41,060     | 7,005     | 3,050       | 184   | 51,299 |
| Q4 2013 | 50,558     | 7,320     | 3,092       | 77    | 61,047 |
| Q1 2014 | 51,700     | 6,822     | 2,498       | 76    | 61,096 |
| Q2 2014 | 49,522     | 6,427     | 2,670       | 62    | 58,681 |
| Q3 2014 | 44,781     | 6,586     | 1,772       | 44    | 53,183 |
| Q4 2014 | 57,207     | 7,023     | 1,946       | 176   | 66,352 |
| Q1 2015 | 52,454     | 7,831     | 2,809       | 578   | 63,672 |
| Q2 2015 | 43,245     | 7,588     | 2,618       | 409   | 53,860 |
| Q3 2015 | 55,786     | 7,405     | 2,489       | 203   | 65,883 |
| Q4 2015 | 65,390     | 7,580     | 2,549       | 1,844 | 77,363 |
| Q1 2016 | 63,373     | 7,127     | 1,787       | 586   | 72,873 |
| Q2 2016 | 70,494     | 7,422     | 1,943       | 1,922 | 81,781 |
| Q3 2016 | 64,763     | 8,157     | 1,941       | 558   | 75,419 |
| Q4 2016 | 76,069     | 8,271     | 1,832       | 1,095 | 87,267 |
| Q1 2017 | 75,965     | 8,665     | 1,792       | 36    | 86,458 |
| Q2 2017 | 71,439     | 8,039     | 1,814       | 222   | 81,514 |
| Q3 2017 | 69,251     | 8,048     | 1,841       | 229   | 79,369 |
| Q4 2017 | 65,840     | 8,217     | 2,335       | 223   | 76,615 |
| Q1 2018 | 65,758     | 7,739     | 2,937       | 596   | 77,030 |
| Q2 2018 | 59,653     | 7,802     | 3,022       | 84    | 70,561 |
| Q3 2018 | 65,731     | 7,709     | 2,878       | 612   | 76,930 |
| Q4 2018 | 79,996     | 7,475     | 2,811       | 489   | 90,771 |
| Q1 2019 | 77,992     | 7,170     | 2,694       | 243   | 88,099 |
| Q2 2019 | 70,039     | 6,828     | 2,218       | 1,079 | 80,164 |
| Q3 2019 | 60,988     | 7,267     | 1,878       | 615   | 70,748 |
| Q4 2019 | 81,201     | 8,007     | 1,375       | 11    | 90,594 |
| Q1 2020 | 66,719     | 6,899     | 1,461       | 9     | 75,088 |
| Q2 2020 | 46,835     | 5,738     | 1,359       | 367   | 54,299 |
| Q3 2020 | 68,328     | 6,300     | 1,447       | 507   | 76,582 |
| Q4 2020 | 68,211     | 6,616     | 1,202       | 17    | 76,046 |
| Q1 2021 | 84,229     | 6,370     | 1,265       | 80    | 91,944 |
| Q2 2021 | 66,151     | 5,455     | 1,173       | 39    | 72,818 |
|         | ,          | - /       | .,          |       | -, •   |

<sup>\*</sup>These are housing units or projects that are not primarily for housing but do supply secondary housing space e.g on commercial developments.

Table 5: England – No. of housing PROJECTS by project size

|                    | 10 or more | 3-9 units      | 1 & 2 Units    | Misc*  | Total          |  |  |
|--------------------|------------|----------------|----------------|--------|----------------|--|--|
| 01 2012            | 778        | 1,310          | 2,442          | 20     | 4,550          |  |  |
| Q2 2012            | 500        | 1,068          | 2,648          | 16     | 4,232          |  |  |
| Q3 2012            | 551        | 1,201          | 2,802          | 22     | 4,576          |  |  |
| Q4 2012            | 695        | 1,318          | 2,840          | 21     | 4,874          |  |  |
| Q1 2013            | 827        | 1,354          | 2,438          | 17     | 4,636          |  |  |
| Q2 2013            | 772        | 1,356          | 2,598          | 23     | 4,749          |  |  |
| Q3 2013            | 789        | 1,564          | 2,696          | 24     | 5,073          |  |  |
| Q4 2013            | 857        | 1,592          | 2,804          | 16     | 5,269          |  |  |
| Q1 2014            | 745        | 1,513          | 2,243          | 22     | 4,523          |  |  |
| Q2 2014            | 697        | 1,445          | 2,332          | 18     | 4,492          |  |  |
| Q3 2014            | 697        | 1,502          | 1,519          | 28     | 3,746          |  |  |
| Q4 2014            | 829        | 1,594          | 1,609          | 28     | 4,060          |  |  |
| Q1 2015            | 837        | 1,838          | 2,456          | 16     | 5,147          |  |  |
| Q2 2015            | 682        | 1,799          | 2,310          | 21     | 4,812          |  |  |
| Q3 2015            | 703        | 1,759          | 2,184          | 32     | 4,678          |  |  |
| Q4 2015            | 846        | 1,844          | 2,247          | 40     | 4,977          |  |  |
| Q1 2016            | 890        | 1,728          | 1,521          | 11     | 4,150          |  |  |
| Q2 2016            | 905        | 1,800          | 1,665          | 17     | 4,387          |  |  |
| Q3 2016            | 908        | 2,008          | 1,644          | 11     | 4,571          |  |  |
| Q4 2016            | 1,010      | 2,001          | 1,528          | 17     | 4,556          |  |  |
| Q1 2017            | 1,052      | 2,014          | 1,497          | 12     | 4,575          |  |  |
| Q2 2017            | 932        | 1,910          | 1,507          | 5      | 4,354          |  |  |
| Q3 2017            | 930        | 1,964          | 1,556          | 16     | 4,466          |  |  |
| Q4 2017            | 894        | 1,985          | 1,965          | 12     | 4,856          |  |  |
| Q1 2018            | 965        | 1,883          | 2,497          | 16     | 5,361          |  |  |
| Q2 2018            | 851        | 1,879          | 2,541          | 11     | 5,282          |  |  |
| Q3 2018            | 824        | 1,881          | 2,428          | 11     | 5,144          |  |  |
| Q4 2018            | 938        | 1,794          | 2,355          | 11     | 5,098          |  |  |
| Q1 2019            | 944        | 1,694          | 2,279          | 11     | 4,928          |  |  |
| Q2 2019            | 822        | 1,678          | 1,882          | 7      | 4,389          |  |  |
| Q3 2019            | 787        | 1,759          | 1,610          | 7      | 4,163          |  |  |
| Q4 2019            | 860        | 2,058          | 1,177          | 5      | 4,100          |  |  |
| Q1 2020            | 777        | 1,654          | 1,259          | 4      | 3,694          |  |  |
| Q2 2020<br>Q3 2020 | 592<br>768 | 1,431<br>1,571 | 1,185<br>1,271 | 6<br>8 | 3,214<br>3,618 |  |  |
| Q4 2020            | 803        | 1,722          | 1,271          | 3      | 3,560          |  |  |
| Q1 2021            | 823        | 1,645          | 1,032          | 6      | 3,545          |  |  |
| Q2 2021            | 635        | 1,436          | 995            | 4      | 3,070          |  |  |

<sup>\*</sup>These are housing units or projects that are not primarily for housing but do supply secondary housing space e.g on commercial developments.

# **NOTES**

This report is based upon an analysis of housing projects being tracked by Glenigan and held on its database of construction projects. We have now extended the range of projects covered by this report in order to provide a more complete assessment of the residential development pipeline.

The following restrictions and filters apply to the analysis:

- 1. New build projects of all sizes are covered by the report (Coverage was previously restricted to approvals for 10 or more units.)
- 2. Housing schemes are included where the development is primarily identified as being: apartments/ flats, bungalows, houses/ luxury housing or sheltered housing, key worker accommodation or sheltered housing.
- 3. Conversions of non-residential properties for housing are included.
- 4. Private and social housing data includes schemes of 3 or more units.
- 5. Total residential approvals include 1 & 2 unit schemes together with residential units on mixed used developments.
- 6. Elderly people's homes, hostels and student accommodation have been excluded from the analysis.
- 7. Approvals are recorded at the detailed planning stage. Where a project has secured outline planning approval and the detailed consent is being resolved through the approval of reserve matters the date of 'detailed consent' is deemed to be that of the approval of reserve matters. In the case of some projects, the reserve matters are approved piecemeal; in these circumstances the earliest approval date has been used in order to avoid double counting.
- 8. The late publication of planning approval decisions by local authorities may lead to the revision of planning approval data for the latest 12 months.

#### **ABOUT HBF**

The Home Builders Federation (HBF) is the representative body of the home building industry in England and Wales. HBF's members' accounts for 80% of all new homes built in England and Wales in any one year, and include companies of all sizes, ranging from multi-national, household names through regionally based businesses to small local companies.

CONTACT
Home Builders Federation Ltd
HBF House
27 Broadwall
London SE1 9PL
Tel: 020 7960 1600

Email: <u>info@hbf.co.uk</u>
Website: <u>www.hbf.co.uk</u>

### **ABOUT GLENIGAN**

Glenigan is the trusted provider of project information, analysis and sales leads for the construction industry. Its comprehensive company intelligence has been helping contractors, sub-contractors and suppliers build new working relationships for more than 40 years.

With exclusive content from leading industry bodies including The Builders' Conference, Glenigan offers the widest coverage of UK tenders and construction contracts. These construction project leads are unique to Glenigan and unavailable anywhere else.

The housing approvals data analysed in this report is drawn from Glenigan's extensive database of current and planned construction projects. Glenigan's detailed coverage of planned housing projects across the UK offers valuable strategic and tactical insights into developers' active sights and pipeline, with sites tracked through to completion.

CONTACT Glenigan 5th Floor, 80 Holdenhurst Road Bournemouth BH8 8AQ Tel: 0800 373 771

Email: <u>info@glenigan.com</u>
Website: <u>www.glenigan.com</u>



